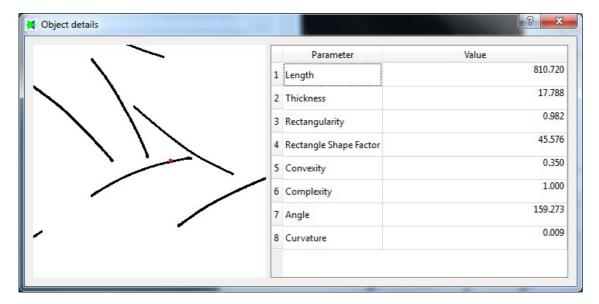


FibreShape – 4 unique selling points

- 1. Every single object can be identified and the measurement values can be seen directly
 - · size: length, width
 - shape: curvature, rectangularity etc
 - optical properties: brightness, transparency, colors

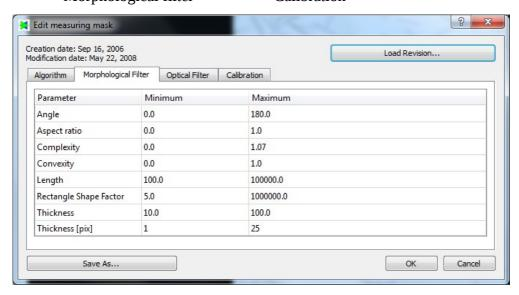


2. Well structured measurement conditions

Four categories:

• Algorithm

- · Optical filter
- Morphological filter
- Calibration

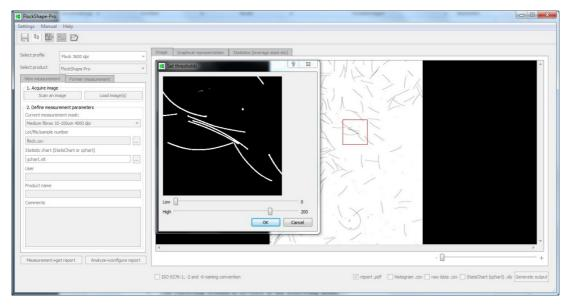


The editor permits to edit the currently active mask which makes it faster and well structured. It is responsive and interactive. You quickly get a feedback of your changes in the histograms.





3. With right-click on the image the profile settings, threshold segmentation and resolution settings can be changed



4. Interactive Reporting System with many reporting capabilities

- Report according to ISO 9276-1 (if selected)
- The following reports can be generated: report.pdf, histogram.csv, raw data.csv and qchart.xls
- The reporting system is divided in the following areas:
 - Graphical representation
 - Statistics

