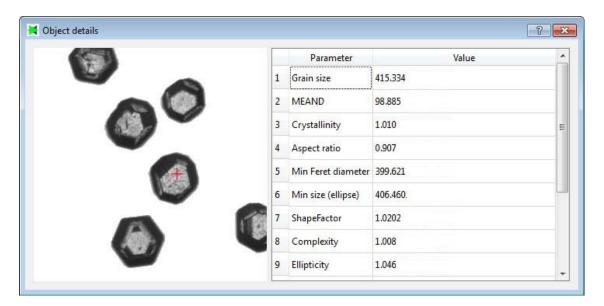
# **DiaShape – 4 unique selling points**

## 1. Every single object can be identified and the measurement values can be seen directly

size: grain size  $\triangleq$  carat

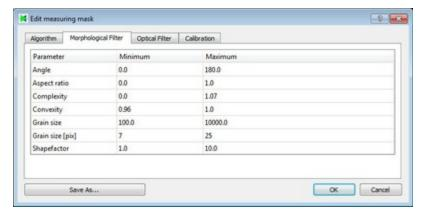


#### 2. Well structured measurement conditions

Four categories:

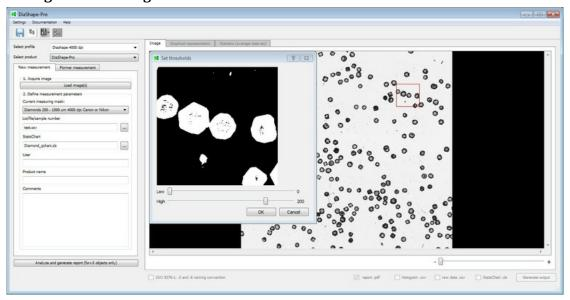
Algorithm

- Optical filter
- Morphological filter
- Calibration



The editor permits to edit the currently active mask which makes it faster and well structured. It is responsive and interactive. You quickly get a feedback of your changes in the histograms.

# 3. With right-click on the image the profile settings, threshold segmentation and resolution settings can be changed



## 4. Interactive Reporting System with many reporting capabilities

- Report according to ISO 9276-1 (if selected)
- The following reports can be generated: report.pdf, histogram.csv, raw data.csv und qchart.xls
- The reporting system is divided in the following areas:
  - Graphical representation
  - Statistics

